# AKADEMİK TURİZM VE YÖNETİM ARAŞTIRMALARI DERGİSİ



# ACADEMIC JOURNAL OF TOURISM AND MANAGEMENT RESEARCHES

Yıl / Year: 2013 - Sayı / Volume:1 - Kasım November

# AKADEMİK TURİZM VE YÖNETİM ARAŞTIRMALARI DERGİSİ



# ACADEMIC JOURNAL OF TOURISM AND MANAGEMENT RESEARCHES

Yıl / Year: 2013 Sayı / Volume:1 Kasım November

#### "HER SAYIDA BİR DUAYEN"



"Akademik Turizm ve Yönetim Araştırmaları Dergisi'nin bu sayısı turizm literatürüne katkıları ve yetiştirdiği sayısız turizmci için Prof. Dr. Füsun İstanbullu Dinçer'e sonsuz teşekkürlerle atfedilmiştir"

#### PROF. DR. Füsun İSTANBULLU DİNÇER

1958 yılında İstanbul'da doğan Füsun İstanbullu Dinçer Saint Benoît Fransız Kız Lisesi'nden 1977 yılında mezun olmuştur. Lisans eğitimini 1981 yılında İstanbul Üniversite'sinde tamamladıktan sonra, İstanbul Üniversitesi İktisat Fakültesi Turizm Yüksek Lisans Programını 1985 yılında ve Turizm Doktora Programını 1988 yılında bitirmiştir. 1992 yılında Yardımcı Doçent olmuş, 1994 yılında Turizm İşletmeciliği dalında Doçent unvanını almıştır. Ocak 1987 — Nisan 1998 tarihleri arasında İstanbul Üniversitesi Sosyal Bilimler Meslek Yüksekokulu Turizm ve Otel İşletmeciliği Programında çalışmış ve adı geçen Yüksekokulda Müdür Yardımcılığı, Turizm ve Otel İşletmeciliği Program Başkanlığı, Yüksekokul Yönetim Kurulu üyeliği görevlerinde bulunmuştur.

1998 yılında İstanbul Üniversitesi İktisat Fakültesine geçtikten sonra, 14.12.2000 tarihinde profesörlük kadrosuna olarak atanmıştır. Fakülte Yönetim Kurulu'na önce doçent, daha sonra da profesör temsilcisi seçilmiştir. İstanbul Üniversitesi İktisat Fakültesi Turizm İşletmeciliği Bölümü ve Sosyal Bilimler Enstitüsü Turizm İşletmeciliği Yüksek Lisans ve Doktora Anabilim Dalı Başkanlığını yürütmekte olan Prof. Dr. Füsun İstanbullu Dinçer, ayrıca, İstanbul Üniversitesi Sosyal Bilimler Meslek Yüksekokulu Turizm ve Otel İşletmeciliği Program Başkanlığı görevini de sürdürmektedir.

Fransızca ve İngilizce bilmekte olan Prof. Dr. Füsun İstanbullu Dinçer'in turizm ile ilgili kitapları, yurtdışı ve yurt içinde sunulmuş bildirileri, makaleleri, hakemlik görevleri ile yayın ve bilim kurulu üyelikleri bulunmaktadır.

#### NİŞANTAŞI ÜNİVERSİTESİ AKADEMİK TURİZM VE YÖNETİM ARAŞTIRMALARI DERGİSİ ACADEMIC JOURNAL OF TOURISM AND MANAGEMENT RESEARCHES

#### **İMTİYAZ SAHİBİ / GRANTEE**

Yrd. Doç. Dr. Kazım Ozan ÖZER

(Nişantaşı Üniversitesi adına / On Behalf of Nişantaşı University)

#### EDITÖRLER EDITORS

Prof. Dr. Ahmet KIZIL Nişantaşı Üniversitesi

Doç. Dr. Orhan AKOVA İstanbul Üniversitesi

Doç. Dr. Sonia FERRARI Calabria Üniversitesi

Doç. Dr. Elbeyi PELİT Afyon Kocatepe Üniversitesi

Doç. Dr. Mehmet SARIIŞIK Sakarya Üniversitesi

Doç. Dr. C. Gazi UÇKUN Kocaeli Üniversitesi

Yrd. Doç. Dr. Fariz AHMADOV Azerbaycan Devlet İktisat Üniversitesi

> Yrd. Doç. Dr. Özgür ERGÜN Kocaeli Üniversitesi

Yrd. Doç. Dr. M. Çağlar ÖZDEMİR Sakarya Üniversitesi

Yrd. Doç. Dr. K. Ozan ÖZER Nişantaşı Üniversitesi

#### YAYIN SEKRETERİ PUBLISHING SECRETARY

Arş. Gör. Hazar DÖRDÜNCÜ Nişantaşı Üniversitesi

Öğr. Gör. Emirhan YENİŞEHİRLİOĞLU Yüzüncü Yıl Üniversitesi

## INGILIZCE REDAKSIYON ENGLISH REDACTION

Okutman Cevher YÜKSEL Mustafa Kemal Üniversitesi

Mehmet MUSLU Nişantaşı Üniversitesi

#### YAYIN KURULU PUBLISHING COMMITTEE

Prof. Dr. Ahmet KIZIL Nişantaşı Üniversitesi

Doç. Dr. Ceylan Gazi UÇKUN Kocaeli Üniversitesi

> Doç. Dr. Oktay EMİR Anadolu Üniversitesi

Doç. Dr. Sonia FERRARI Calabria Üniversitesi

Doç. Dr. Hasan LATİF Sakarya Üniversitesi

Doç. Dr. Elbeyi PELİT Afyon Kocatepe Üniversitesi

Doç. Dr. Oğuz TÜRKAY Sakarya Üniversitesi

Yrd. Doç. Dr. Fariz AHMADOV Azerbaycan Devlet İktisat Üniversitesi

Yrd. Doç. Dr. Şehnaz DEMİRKOL İstanbul Üniversitesi

Yrd. Doç. Dr. Özgür ERGÜN Kocaeli Üniversitesi

Yrd. Doç. Dr. Mahmut HIZIROĞLU Sakarya Üniversitesi

Yrd. Doç. Dr. İbrahim KILIÇ Afyon Kocatepe Üniversitesi

Yrd. Doç. Dr. Kazım Ozan ÖZER Nişantaşı Üniversitesi

Yrd. Doç. Dr. Aziz Gökhan ÖZKOÇ Nevşehir Üniversitesi

Yrd. Doç. Dr. Burhanettin ZENGİN Sakarya Üniversitesi

#### NİŞANTAŞI ÜNİVERSİTESİ

### AKADEMİK TURİZM VE YÖNETİM ARAŞTIRMALARI DERGİSİ ACADEMIC JOURNAL OF TOURISM AND MANAGEMENT RESEARCHES

#### DERGİ HAKKINDA

Akademik Turizm ve Yönetim Araştırmaları Dergisi, turizm ve yönetim alanındaki bilimsel niteliklere sahip araştırmaların yayınlandığı hakemli bir dergidir. Dergiye İngilizce, Rusça ve Türkçe dillerinde hazırlanmış çalışmalar yayınlanmak üzere kabul edilmektedir. Turizm ve yönetim araştırmaları literatürünün gelişmesine katkı sağlamak amacı ile her yıl iki kez (kasım ve mayıs) aylarında yayınlanmaktadır ve kapsadığı temel araştırma başlıkları aşağıdaki gibidir.

- Turizmde Yönetim ve Organizasyon
- Turizmde Muhasebe ve Finansman
- Turizm Pazarlaması
- Turizm Politikaları ve Planlaması
- Turizm Ekonomisi
- Alternatif Turizm Türleri ve Destinasyon Yönetimi
- Turizmde İş ve Sosyal Güvenlik Hukuku
- Turizm ve Cevre
- Gastronomi
- Turizme İlişkin Disiplinlerarası Diğer Araştırmalar
- İşletme ve Yönetim Alanı Çalışmaları

A.J.T.M.R., is a peer-reviewed journal that the researces about the areas of tourism and management which has scientific quality are published. The researches that are prepared in English, Russian and Turkish can be accepted to be published in this journal. With the aim of contributing to the literature of tourism and management researches, the journal is published two times every year and the main subjects that are included, are given below.

- Management and Organization in Tourism
- Finance and Accounting in Tourism
- Tourism Marketing
- Tourism Policy and Planning
- Tourism Economy
- Alternative Tourism Types and Destination Management
- Labor and Social Security Law in Tourism
- Tourism and Environment
- Gastronomy
- Other Interdisciplinary Studies About Tourism
- Business and Management Studies

Bu dergide yayımlanan makalelerdeki düşünce ve görüşler sadece yazarların kişisel görüşleri olup, hiçbir şekilde Akademik Turizm ve Yönetim Araştırmaları Dergisi'nin veya Nişantaşı Üniversitesi'nin görüşlerini ifade etmez. Her hakkı saklıdır.

#### **ILETISIM**

Nişantaşı Üniversitesi Akademik Turizm ve Yönetim Araştırmaları Dergisi Abdi İpekçi Cad. No 89 Bayrampaşa 34030 - İSTANBUL

Tel: 0 (212) 210 1010, Faks: 0 (212) 565 2525

E-posta: atyad@nisantasi.edu.tr Web: www.atyad.nisantasi.edu.tr

#### **BİLİM KURULU / SCIENTIFIC COMMITTEE**

- Prof. Dr. A. Akın AKSU, Akdeniz Üniversitesi
- Prof. Dr. Remzi ALTUNIŞIK, Sakarya Üniversitesi
- Prof. Dr. Kadir ARDIÇ, Sakarya Üniversitesi
- Prof. Dr. Cevdet AVCIKURT, Balıkesir Üniversitesi
- Prof. Dr. Orhan BATMAN, Sakarya Üniversitesi
- Prof. Dr. Ahmet Vecdi CAN, Sakarya Üniversitesi
- Prof. Dr. Recai COSKUN, Sakarya Üniversitesi
- Prof. Dr. Füsun İstanbullu DİNÇER, İstanbul Üniversitesi
- Prof. Dr. Mithat Zeki DİNÇER, İstanbul Üniversitesi
- Prof. Dr. Muhsin HALİS, Sakarya Üniversitesi
- Prof. Dr. Azize HASSAN, Gazi Üniversitesi
- Prof. Dr. Salih KUŞLUVAN, Medeniyet Üniversitesi
- Prof. Dr. Fevzi OKUMUS, University of Central Florida
- Prof. Dr. Yüksel ÖZTÜRK, Gazi Üniversitesi
- Prof. Dr. Bahar TANER, Mersin Üniversitesi
- Prof. Dr. Cevat TOSUN, Gazi Üniversitesi
- Doc. Dr. Orhan AKOVA, İstanbul Üniversitesi
- Doç. Dr. Kemal BİRDİR, Mersin Üniversitesi
- Doç. Dr. Beykan ÇİZEL, Akdeniz Üniversitesi
- Doc. Dr. Oktav EMİR, Anadolu Üniversitesi
- Doç. Dr. Sonia Ferrari, Calabria Universitesi
- Doç. Dr. Asiman GULİYEV, Azerbaycan Devlet İkt. Üniversitesi
- Doç. Dr. Hasan LATİF, Sakarya Üniversitesi
- Doç. Dr. Elbeyi PELİT, Afyon Kocatepe Üniversitesi
- Doç. Dr. Bahattin ÖZDEMİR, Akdeniz Üniversitesi
- Doç. Dr. Mehmet SARIIŞIK, Sakarya Üniversitesi
- Doç. Dr. Silvia SIVINI, Calabria Universitesi
- Doç. Dr. Ramazan Pars ŞAHBAZ, Gazi Üniversitesi
- Doç. Dr. Oğuz TÜRKAY, Sakarya Üniversitesi
- Doç. Dr. Ceylan Gazi UÇKUN, Kocaeli Üniversitesi
- Doç. Dr. Burcu Selin YILMAZ, Dokuz Eylül Üniversitesi
- Yrd. Doç. Dr. Fariz AHMADOV, Azerbaycan Devlet İktisat Üniversitesi
- Yrd. Doç. Dr. Özlem BALABAN, Sakarya Üniversitesi
- Yrd. Doç. Dr. Şahin BAYRAMOV, Azerbaycan Devlet İktisat Üniversitesi
- Yrd. Doç. Dr. Sevda Yaşar COŞKUN, Sakarya Üniversitesi
- Yrd. Doç. Dr. Şehnaz DEMİRKOL, İstanbul Üniversitesi
- Yrd. Doç. Dr. Özgür ERGÜN, Kocaeli Üniversitesi
- Yrd. Doç. Dr. Mahmut HIZIROĞLU, Sakarya Üniversitesi
- Yrd. Doç. Dr. Ebru TARCAN İÇİGEN, Akdeniz Üniversitesi
- Yrd. Doç. Dr. Cemal İYEM, Sakarya Üniversitesi
- Yrd. Doc. Dr. Nevran KARACA, Sakarya Üniversitesi
- Yrd. Doç. Dr. İbrahim KILIÇ, Afyon Kocatepe Üniversitesi
- Yrd. Doç. Dr. Fuat MAN, Sakarya Üniversitesi
- Yrd. Doç. Dr. Mustafa Çağlar ÖZDEMİR, Sakarya Üniversitesi
- Yrd. Doc. Dr. Yasemin ÖZDEMİR, Sakarya Üniversitesi
- Yrd. Doç. Dr. Kazım Ozan ÖZER, Nişantaşı Üniversitesi
- Yrd. Doç. Dr. Aziz Gökhan ÖZKOÇ, Nevşehir Üniversitesi
- Yrd. Doç. Dr. Ali TAŞ, Sakarya Üniversitesi
- Yrd. Doç. Dr. Kaplan UĞURLU, Kırklareli Üniversitesi
- Yrd. Doç. Dr. Seher UÇKUN, Kocaeli Üniversitesi
- Yrd. Doç. Dr. Şevki ULAMA, Sakarya Üniversitesi
- Yrd. Doç. Dr. Tuncay YILMAZ, Sakarya Üniversitesi
- Yrd. Doç. Dr. Burhanettin ZENGİN, Sakarya Üniversitesi
- Yrd. Doç. Dr. Hayrettin ZENGİN, Sakarya Üniversitesi
- Yrd. Doc. Dr. Arthur KOZLOWSKI, Banking School of Gdansk

#### **İÇİNDEKİLER / CONTENTS**

#### Multi Criteria Decision Making Approach for Evaluating Tourism Destinations in Turkey

Emrah Önder, Bahadır Fatih Yıldırım, Muhlis Özdemir 1-15

İşgörenlerin Mobbing Algısında Bireysel Özelliklerin Rolü: Beş Yıldızlı Otel İşletmelerinde Bir Uygulama Elbeyi Pelit, Nil Pelit 16-36

Konaklama İşletmelerinde İş – Yaşam Dengesi Özlem Balaban, Elvan Okutan

lem Balaban, Elvan Okutan 37-45

Engelli Turistlerin Konaklama İşletmelerinde Kabul Görme Düzeyine Yönelik Algılama ve Sorunlar Karşılaştırmalı Nitel Bir Araştırma Emirhan Yenişehirlioğlu, Oğuz Türkay 46-56

Politik Krizlerin Turizm Talebi Üzerindeki Etkisine Yönelik Bir Araştırma: Mısır Turizmi Emirhan Yenişehirlioğlu, Çağrı Erdoğan, Serkan Polat, Mehmet Sarıışık 57-69

### Multi Criteria Decision Making Approach for Evaluating Tourism Destinations in Turkey

Emrah Önder <sup>a</sup>, Bahadır Fatih Yıldırım <sup>a</sup>, Muhlis Özdemir <sup>a</sup>

<sup>a</sup> Istanbul University, Turkey

#### **Abstract**

Tourism is the world's one of fastest growing industry and the largest service sector industry. It is also considered as one of the biggest industry in Turkish economy. Choosing a travel destination is a kind of multi-criteria decision making problem. Relative importance of factors across locations play a crucial role for ranking the destinations. There are several attributes in evaluating competitiveness, including natural resources, transportation, accommodation, blue flagged beaches, cultural resources, reputation, image, popularity, safety, security, health and hygiene, price, quality of cuisine, night life and variety of activities and recreation etc. This study comprised of 13 destination alternatives in four cities (Antalya, Aydın, İzmir, Muğla). These destination alternatives are Alanya, Bodrum, Çeşme, Datça, Didim, Fethiye, Kaş, Kemer, Kumluca, Kuşadası, Marmaris, Manavgat and Serik.

Analytic Hierarchy Process (AHP) and Technique for Order Preference by Similarity to Ideal Solution (TOPSIS) are multi-criteria decision making (MCDM) methodologies. They have been used extensively for analyzing complex decision problems. These approaches can be used to help decision-makers for prioritizing alternatives and determining the optimal alternative. In analyzing the data, AHP and TOPSIS methodologies are used for the outranking of some of the well known tourism destinations in Turkey.

The "safety and security", "health and hygiene" and "price" are determined as the three most important criteria in the supplier selection process by AHP. Based on TOPSIS analysis the top three of the alternatives in descending order are Alanya, Marmaris and Bodrum. Proposed model results indicate that Alanya is the best alternative with RC value of 0.473.

**Keywords:** Multi Criteria Decision Making, Tourism Destination Competitiveness/Ranking, Analytical Hierarchy, Process, TOPSIS

#### 1. Introduction

International tourist arrivals grew by 4% in 2012 to reach 1.035 billion, according to the latest UNWTO World Tourism Barometer (UNWTO, 2013). Although economies of many countries have struggled with challenges in global recession, tourism is still dynamic and developing sector (Croes, 2012). The tourism is considered as one of the biggest service industry in Turkish economy. Turkey has a long and attractive coastline, natural beauty, history and cultural diversity, archaeological sites, a suitable climate, improving touristic infrastructure and a tradition of hospitality. Also Turkey has potential to get considerable share of the world tourism market. Statistics from the World Tourism Organization (WTO-2011) shows that Turkey has welcomed 33.3 million international visitors in 2011, which increases over 6.3 million of international passengers (23.33%) comparing to the international visitors in 2010. Turkish tourism sector has been one of the most important drivers behind Turkey's economic development over recent decades. In 2009, combined with the travel sector, the industry generated TL 95.3 billion of economic activity (approximately 10.2% of Turkey's GDP) with an employment of approximately 1.7 million people (7.2% of total employment).

There are several seaside destinations in Turkey. In this research some of the well-known destinations in Aegean and Mediterranean coasts were evaluated. These destinations are Alanya, Bodrum, Çeşme, Datça, Didim, Fethiye, Kaş, Kemer, Kumluca, Kuşadası, Marmaris, Manavgat and Serik.

This study proposes the Analytical Hierarchy Process (AHP) and TOPSIS approaches together for evaluating the competitiveness of Turkish tourism destinations. Criteria can be quantitative, such as number of museums, number of hotels, number of bays or qualitative measured variables, such as quality of cuisine, hygienic conditions, safety and security, etc. The result of evaluation may help strategy makers of tourism sector, local municipalities, management of tour agencies, local and international tourists/traveler, academicians in tourism faculties etc.

The aim of this study is to propose a multi-criteria decision-making approach to evaluate the tourism experts' preference order for evaluating tourism destinations by using AHP and rank the alternatives by using TOPSIS method. The table below shows some of the important factors of previous studies about tourism destinations.

Table 1. Results of Some Tourism Destination Competitiveness Studies

Yimsrisai, 2012	Eja, 2012	Noor, 2012
Attracting places	Safety and Security	Attraction
Service and food quality	Infrastructure	Environment
Shopping	Political Stability	Accommodation
		Transportation
		Restaurant

This paper is organized as follows. Section 2 introduced the concept of destination competitiveness Section 3, 4 and 5 discuss about the proposed methodologies. Section 6 elaborates illustrative application and result of the findings.

#### 2.Destination Competitiveness

In tourism sector there are many players such as customers (tourists/travelers), hotel managers, local residents, municipalities, tour agencies, and restaurant/hotel personnel. Also there are many success criteria including subjective (qualitative) and objective (quantitative) factors (Crouch, 2007). It is hard to express subjective factors in numbers. These factors' importance levels are evaluated by expert judgments. This complex structure of tourism sector makes the tourism destination competitiveness problem harder.

For solving this problem, AHP is an effective multi criteria decision making tool. Identifying the weakness and strengthens of the Turkish famous tourism destinations by evaluating the competitive factors is a key issue for developing tourism industry in Turkey. Some destinations are more successful than others in attracting tourists and offering tourism activities. Tourism destinations have to update their competition strategies by considering and managing the regarding factors in these kind of academic studies. An evaluation and ranking system may help tourism marketer to select the influence factors and enhance the tourism promotion efficiency (Lai and Vinh, 2012).

Destination choice is one of the decision making problem which should carefully be investigated in order to choose the best alternative among popular alternatives (Ali et. al, 2012).

#### 3. Analytic Hierarchy Process (AHP)

The AHP, developed in the 1970s by Thomas L. Saaty, is a multi-criteria decision making method that consists of following steps (Saaty, 1980; Pires et. al, 2011):

- 1. Define the problem, determine the type of knowledge sought and target
- 2. Structure the decision hierarchy from top to bottom considering the purpose of the decision.
- 3. Construct the pair-wise comparison matrix
- 4. Apply consistency test. When CR value is less than 0.20, consistency of the comparison is appropriate (Millet and Saaty, 2000; Lee, 2012). Some of the authors accept 0.10 for CR upper limit.
- 5. Calculate relative local and global weights of each main and sub-factors. For synthesis of priorities obtain the principal right eigenvector and largest eigenvalue.

AHP allows subjective and objective factors to be considered in a decision-making process. The approach can be used to help decision-makers for prioritizing alternatives and determining the optimal alternative using pair-wise comparison judgments (Liberatore and Nydick, 1997; Yoo and Choi, 2006). The scale used for the pair-wise comparisons is outlined in Table 2 (Saaty and Vargas, 2011).

Table 2. The Fundamental Scale Of Pair-Wise Comparison For AHP

Intensity of Importance	Definition	Explanation
1	Equal importance	Two activities have equal contribute to the objective
3	Moderate importance	Experience and judgment slightly favor one activity over another.
5	Strong importance	Experience and judgment strongly favor one activity over another
7	Very strong on demonstrated importance	An activity is favored very strongly over another
9	Extreme importance	The evidence favoring one activity over another is of the highest possible order of affirmation
2,4,6,8	For compromise between the above values	Sometimes one needs to interpolate a compromise judgment numerically

Matrix A=  $(a_{ij})$  is said to be consistent if  $a_{ij}$ .  $a_{jk}$ = $a_{ik}$  and its principal eigenvalue  $(\lambda_{max})$  is equal to n. The general eigenvalue formulation is:

$$Aw = \begin{bmatrix} 1 & \frac{w_1}{w_2} & \cdots & \frac{w_1}{w_n} \\ \frac{w_2}{w_1} & 1 & \cdots & \frac{w_2}{w_n} \\ \vdots & \vdots & \ddots & \vdots \\ \frac{w_n}{w_1} & \frac{w_n}{w_2} & \cdots & 1 \end{bmatrix} \begin{bmatrix} w_1 \\ w_2 \\ \vdots \\ w_n \end{bmatrix} = nw$$
(1)

$$a_{ij} = \frac{w_i}{w_j}$$
,  $i, j=1,2,3,...n$  (2)

$$Aw = \lambda_{\max} w \tag{3}$$

For measure consistency index (CI) adopt the value:

$$CI = \frac{\left(\lambda_{\max} - n\right)}{\left(n - 1\right)} \tag{4}$$

The CR is obtained by comparing the CI with an average random consistency index (RI).

$$CR = \frac{CI}{RI} \tag{5}$$

Table 3. gives the average RI values:

Table 3.Average RI Values

n	1	2	3	4	5	6	7	8	9	10
Random Consistency Index (RI)	0	0	0.52	0.89	1.11	1.25	1.35	1.40	1.45	1,49

Briefly, maximized eigenvalue, CI and CR are found to obtain the weights of each criteria (Lee, 2012). Experts are asked to compare the criteria on a pair-wise basis to determine their relative importance. AHP was used in order to determine which tourism destination attributes are important and precedence order of all criteria, i.e., natural resources, transportation, accommodation, blue flagged beaches, cultural resources, reputation, image, popularity, safety, security, health and hygiene, price, quality of cuisine, night life and variety of activities and recreation of the tourism destinations in Turkey. Tourism experts are asked to compare the criteria on a pair-wise basis to determine their relative importance. There is no lower limit for the number of experts in AHP analysis. In some researches just one supra decision maker compares the criteria and evaluates alternatives (Aly and Vrana, 2008; Önder and Dağ, 2013). The first level of the hierarchy involved two major criteria: quantitative factors, qualitative factors and price. The quantitative criteria are decomposed into 5 sub-factors. Also quantitative factors are decomposed into 7 sub-factors.

#### 4. Technique for Order Preference by Similarity to Ideal Solution (TOPSIS)

Technique for Order Preference by Similarity to Ideal Solution (TOPSIS) was first presented by Yoon (1980) and Hwang and Yoon (1981), for solving multiple criteria decision making (MCDM) problems based upon the concept that the chosen alternative should have the shortest Euclidian distance from the positive ideal solution (PIS) and the farthest from the negative ideal solution (NIS). For instance, PIS maximizes the benefit and minimizes the cost, whereas the NIS maximizes the cost and minimizes the benefit. It assumes that each criterion require to be maximized or minimized. TOPSIS is a simple and useful technique for ranking a number of possible alternatives according to closeness to the ideal solution. Expanded developments of TOPSIS were done by Chen and Hwang in 1992, Lai, Liu and Hwang (1994). This MCDM technique is widely used in many fields, including financial performance evaluation, supplier selection, tourism destination evaluation, location selection, company evaluation, selecting the most suitable machine, ranking the carrier alternatives (Behzadian et. al, 2012). One of the advantages of TOPSIS is that pair-wise comparisons are avoided.

TOPSIS is conducted as follows (Tsaur, 2011):

Step 1. Establish a decision matrix for the ranking. TOPSIS uses all outcomes  $(x_{ij})$  in a decision matrix to develop a compromise rank. The viable alternatives of the decision process are  $A_1, A_2, ..., A_n$ . The structure of the decision matrix denoted by  $X = (x_{ij})_{n \times m}$  can be expressed as follows:

$$X = \begin{bmatrix} x_{11} & x_{12} & \cdots & x_{1j} & \cdots & x_{1m} \\ x_{21} & x_{22} & \cdots & x_{2j} & \cdots & x_{2m} \\ \vdots & \vdots & \cdots & \vdots & \cdots & \vdots \\ x_{i1} & x_{i2} & \cdots & x_{ij} & \cdots & x_{im} \\ \vdots & \vdots & \cdots & \vdots & \cdots & \vdots \\ x_{n1} & x_{n2} & \cdots & x_{nj} & \cdots & x_{nm} \\ \end{bmatrix} \begin{pmatrix} A_1 \\ A_2 \\ \vdots \\ A_i \\ \vdots \\ A_n \end{pmatrix}$$

$$A_1$$

$$A_2$$

$$A_3$$

$$A_4$$

$$A_1$$

$$A_2$$

$$A_3$$

$$A_4$$

$$A_4$$

$$A_4$$

$$A_4$$

$$A_5$$

$$A_6$$

$$A_7$$

$$A_8$$

$$A_8$$

$$A_8$$

$$A_8$$

$$A_8$$

$$A_8$$

$$A_8$$

$$A_8$$

$$A_8$$

$$A_8$$

$$A_8$$

$$A_8$$

$$A_8$$

$$A_8$$

$$A_8$$

$$A_8$$

$$A_8$$

$$A_8$$

$$A_8$$

$$A_8$$

$$A_8$$

$$A_8$$

$$A_8$$

$$A_8$$

$$A_8$$

$$A_8$$

$$A_8$$

$$A_8$$

$$A_8$$

 $x_{ij}$  is the outcome of  $i^{th}$  alternative with respect to  $j^{th}$  criteria.  $W = (w_1, w_2, ..., w_j, ..., w_m)$  is the relative weight vector about the criteria, and  $w_j$  represents the weight of the  $j^{th}$  attribute and  $\sum_{j=1}^m w_j = 1$ .

Step 2. Normalize the decision matrix using the following equation:

$$r_{ij} = \frac{w_{ij}}{\sqrt{\sum_{k=1}^{n} w_{ij}^{2}}} \qquad i=1,2,3,...,n \quad j=1,2,3,...,m$$
 (7)

**Step 3.** Weighted normalized decision matrix is calculated by multiplying the normalized decision matrix by its associated weights as:

$$v_{ii} = w_i r_{ii}$$
  $i=1,2,3,...,m$  (8)

**Step 4.** Identify the positive ideal solution (PIS) and negative ideal solution (NIS), respectively, as follows:

$$PIS = A^* = \left\{ v_1^*, v_2^*, ..., v_m^* \right\} = \left\{ \left( \max_i v_{ij} \mid j \in \Omega_b \right), \left( \min_i v_{ij} \mid j \in \Omega_c \right) \right\}$$
(9)

$$NIS = A^{-} = \left\{ v_{1}^{-}, v_{2}^{-}, ..., v_{m}^{-} \right\} = \left\{ \left( \min_{i} v_{ij} \mid j \in \Omega_{b} \right), \left( \max_{i} v_{ij} \mid j \in \Omega_{c} \right) \right\}$$
(10)

 $\Omega_b$  is associated with benefit criteria, and  $\Omega_c$  is associated with cost criteria.

**Step 5.** Determine the Euclidean distance (separation measures) of each alternatives from the ideal and negative-ideal solution as below respectively:

$$d_i^* = \sqrt{\sum_{j=1}^m \left(v_{ij} - v_j^*\right)^2}, i=1,2,3,...,n$$
 (11)

$$d_i^- = \sqrt{\sum_{j=1}^m \left(v_{ij} - v_j^-\right)^2}, i=1,2,3,...,n$$
 (12)

Step 6. Calculate the relative closeness of the  $i^{th}$  alternative to ideal solution using the following equation:

$$RC_i = \frac{d_i^-}{d_i^* + d_i^-}$$
  $i=1,2,3,...,n$   $RC_i \in [0,1]$  (13)

*Step 7.* By comparing RCi values, the ranking of alternatives are determined. The higher the closeness means the better the rank. Ranked the alternatives starting from the value that closest to 1 and in decreasing order. For more information about the theory and applications of TOPSIS, please refer to the researches of Benzadian et al., (2012).

#### 5.Proposed Methodology

In analyzing the data, Analytical Hierarchy Process (AHP) and Technique for Order Preference by Similarity to Ideal Solution (TOPSIS) methodologies are used for the outranking of supplier alternatives. Steps of proposed method are shown on Fig 1.

Determine the goal

Form the expert team

Identify tourism destination alternatives in Turkey

Determine the factors and sub-factors (Hierarchy)

Calculate the weights of the factors using AHP

Evaluate tourism destination alternatives with TOPSIS method

Obtain the final rank of tourism destination alternatives

Figure 1. Steps of Proposed Method

#### 6.Application

A four level AHP model, consisting of 31 attributes on the fourth level was proposed. By using analytic hierarchy process and TOPSIS, the preference of 13 given destinations corresponding to each criterion can be evaluated and given final ranking. This study comprised of 13 destination alternatives in four cities (Antalya, Aydın, İzmir, Muğla). These destination alternatives are Alanya, Bodrum, Çeşme, Datça, Didim, Fethiye, Kaş, Kemer, Kumluca, Kuşadası, Marmaris, Manavgat and Serik. They are shown on the Fig 2.

A detailed numerical example, illustrating the application of our approach to criteria evaluation is given. The questionnaire conducted between the dates 1 March 2013- 20 April 2013 is answered by 5 experts. Data were collected from the experts in their offices and via email. They are asked to compare the criteria at a given level on a pair-wise basis to identify their relative precedence. The back ground of experts outlined in Table 4.

Expert ID	Organization	Department/Sector	Title	Experience
1	Faculty of Tourism	Public	Research Assistant	10
2	Faculty of Tourism	Tourism's Guide	Lecturer/Teaching	17
3	Tourist Guide	Private	Professional Guide	11
4	5 Star Hotel	Guest Relations	Department Manager	13
5	Faculty of Tourism	Tourism Administration	Lecturer/Teaching	12

**Table 4. The Back Ground of Experts** 

AHP is an effective decision making method especially when subjectivity exists and it is very suitable to solve problems where the decision criteria can be organized in a hierarchical way into sub-criteria. The findings of previous studies about factors influencing experts' choice of destination were first identified by literature review. Experts expressed or defined a ranking for the attributes in terms of importance/weights. Each expert is asked to fill "checked mark" in the 9-point scale evaluation table. The AHP allows group decision making. One of the main advantages of the AHP method is the simple structure.

The convenient criteria of destination competitiveness in Turkey were determined by using decision team (professional guides, tourism marketers, academicians in tourism faculties etc.), judgments and literature review. Some criteria such as political instability, climate, exchange rate, telecommunication facilities, resident attitudes, macroeconomic indicators, handicrafts, customs, and language were not used, because the value of these factors are nearly same in regarding 13 destinations.

To apply proposed method a real world destination ranking problem was solved. In this destination selection problem there are 31 sub-criteria and 13 alternatives. The hierarchical structure to select the best destination is shown in Fig 3. These output of the AHP values are used as the input of TOPSIS method.



Figure 2. Map of South-West Part of Turkey (Source: https://maps.google.com/)

Past experience and the back-ground of the experts are utilized in the determination of the criteria and 31 important criteria to be used for destination selection are established. The main 2 criteria are as follows: "Quantitative Criteria" and "Qualitative Criteria and Price". As a result, these 2 main criteria were used in evaluation and decision hierarchy is established accordingly. Decision hierarchy structured with the determined alternative destination and criteria are provided in Fig. 3. There are four levels in the decision hierarchy structured for destination ranking problem. The overall goal of the decision process determined as "determining the ranking of the well-known tourism destinations in Turkey" is in the first level of the hierarchy. The criteria are on the second and third level and alternative destinations are on the fourth level of the hierarchy. After forming the decision hierarchy for the problem, the weights of the criteria to be used in evaluation process are calculated by using AHP method. In this phase, the experts in the expert team are given the task of forming individual pairwise comparison matrix by using the Saaty's 1-9 scale.

Geometric means of experts' choice values are found to obtain the pairwise comparison matrix on which there is a consensus (Table5). The results obtained from the computations based on the pairwise comparison matrix provided in Table 5, are presented in Table 6. Graphics generated from tables are shown on Fig.4 and Fig.5.

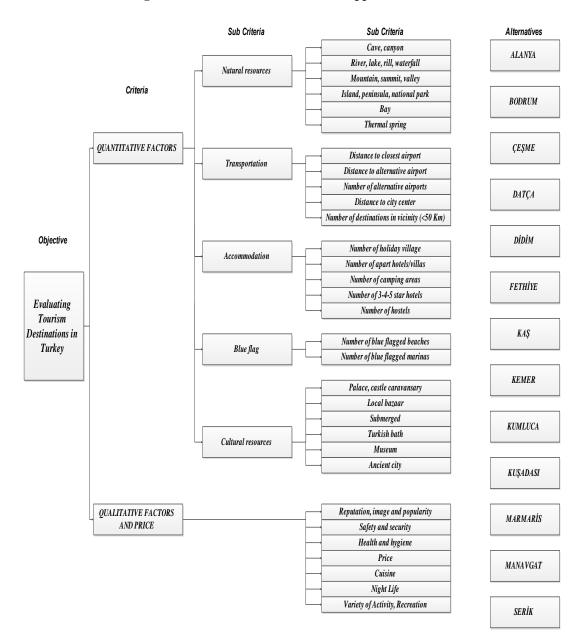


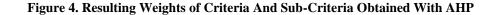
Figure 3. Hierarchical Structure for Supplier Selection

Table 5. Resulting Weights,  $\Lambda_{max},$  Ci, Ri And Cr Values Of Criteria And Sub-Criteria Obtained With AHP

Criteria	Geometric Mean Weights (w)	λ <sub>max</sub> CI and RI	CR
Quantitative Factors	0.332	-	
Qualitative Factors & Price	0.668	-	-
Natural resources	0.226		
Transportation	0.208	$\lambda_{max}=5.17$	
Accommodation	0.201	CI=0.042	CR=0.038
Blue flag	0.054	RI=1.12	
Cultural resources	0.312		
Reputation & image	0.104		
Safety & security	0.250		
Health & hygiene	0.238	$\lambda_{max}=7.52$	
Price	0.203	CI=0.085	CR=0.065
Cuisine	0.092	RI=1.32	
Night life	0.046		
Variety of activity, recreation	0.067		
Cave, canyon	0.072		
River, lake, rill, waterfall	0.165	$\lambda_{max}=6.28$	
Mountain, summit, valley	0.063	CI=0.057	CD 0.046
Island, peninsula, national park	0.252	RI=1.24	CR=0.046
Bay	0.314		
Thermal spring	0.134		
Distance to closest airport	0.335		
Distance to alternative airport	0.127	$\lambda_{\text{max}} = 5.41$	
Number of alternative airports	0.092	CI=0.102	CR=0.091
Distance to city center	0.287	RI=1.12	CK=0.091
Number of destinations in vicinity			
(<50 km)	0.159		
Number of holiday village	0.342		
Number of apart hotels/villas	0.177	$\lambda_{max} = 5.11$	
Number of camping areas	0.072	CI=0.0.27	CR=0.024
Number of 3-4-5 star hotels	0.296	RI=1.12	
Number of hostels	0.113		
Number of blue flagged beaches	0.745	-	
Number of blue flagged marinas	0.255		<u> </u>
Palace, castle caravansary	0.144		
Local bazaar	0.172	$\lambda_{max}=6.14$	
Submerged	0.043	CI=0.0.28	CD_0 022
Turkish bath	0.056	RI=1.24	CR=0.022
Museum	0.260		
Antic city	0.325		

Table 6. Local And Global Weights of Criteria

CRITERIA	LOCAL WEIGHTS	SUB CRITERIA	LOCAL WEIGHTS	SUB CRITERIA	LOCAL WEIGHTS	GLOBAL WEIGHTS
				Cave, canyon	0.072	0.0054
				River, lake, rill, waterfall	0.165	0.0123
		Natural	0.22	Mountain, summit, valley	0.063	0.0047
		resources	0.23	Island, peninsula, national park	0.252	0.0189
				Bay	0.314	0.0235
				Thermal spring	0.134	0.0100
				Distance to closest airport	0.335	0.0231
				Distance to alternative airport	0.127	0.0087
		Transportation	0.21	Number of alternative airports	0.092	0.0063
				Distance to city center	0.287	0.0198
				Number of destinations in vicinity (Less than 50 km)	0.159	0.0110
QUANTITATIVE	0.332	Accommodation	0.2	Number of holiday village	0.342	0.0228
FACTORS				Number of apart hotels/villas	0.177	0.0118
				Number of camping areas	0.072	0.0048
				Number of 3-4-5 star hotels	0.296	0.0197
				Number of hostels	0.113	0.0076
		Blue flag	0.05	Number of blue flagged beaches	0.75	0.0133
				Number of blue flagged marinas	0.25	0.0044
				Palace, castle caravansary	0.144	0.0148
				Local bazaar	0.172	0.0177
		Cultural	0.31	Submerged	0.043	0.0045
		resources	0.31	Turkish bath	0.056	0.0058
				Museum	0.26	0.0269
				Antic City	0.325	0.0336
		Reputation, image	and popularity		0.104	0.0694
		Safety and security	,		0.25	0.1674
QUALITATIVE		Health and hygien	e		0.238	0.1588
FACTORS AND	0.668	Price			0.203	0.1355
PRICE		Cuisine			0.092	0.0614
		Night life			0.046	0.0310
		Variety of activity,	recreation		0.067	0.0448



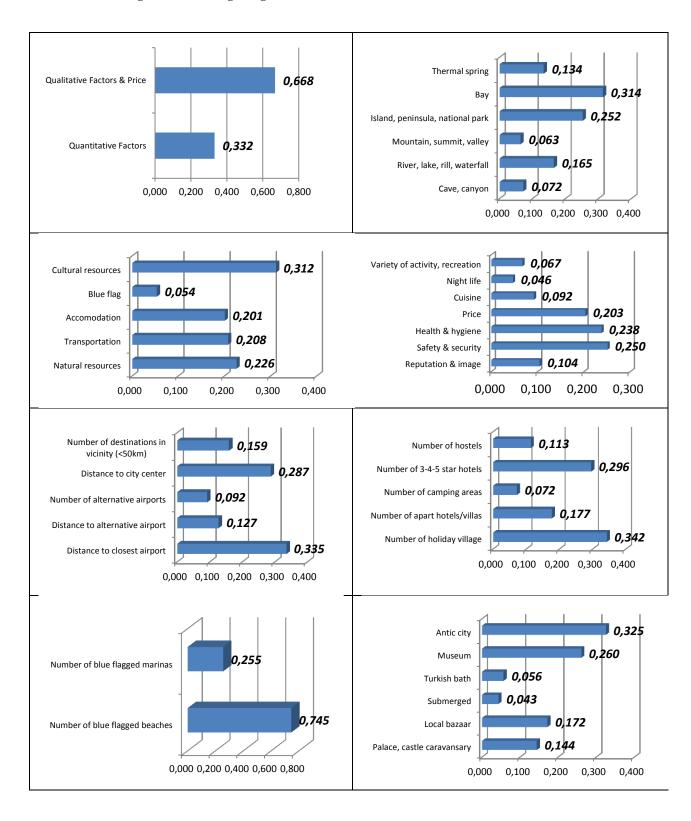
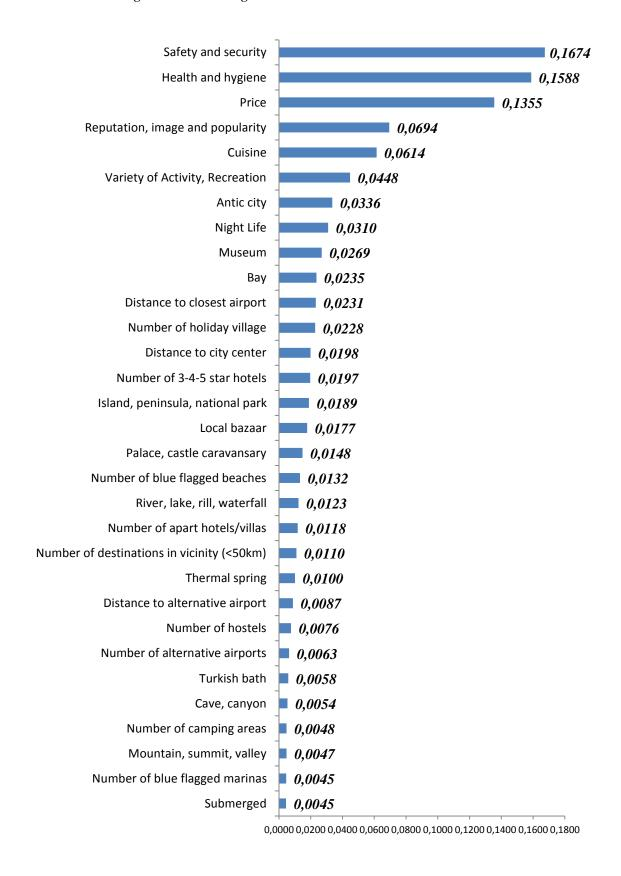


Figure 5. Global Weights Of All Sub-Criteria Obtained With AHP



The "safety and security", "health and hygiene" and "price" are determined as the three most important criteria in the supplier selection process by AHP. Consistency ratios of the pairwise comparison matrixes are calculated less than 0.1. So the weights are shown to be consistent and they are used in the ranking process as inputs of TOPSIS.

Finally, TOPSIS method is applied to rank the tourism destinations in Turkey. The priority weights of alternative destinations with respect to criteria, calculated by AHP and shown in Figure 5, can be used in TOPSIS. A part of the input data of the TOPSIS, can be seen from Table 7.

Table 7. A Part of Input Values of The TOPSIS Analysis (Arithmetic Mean of Expert Evaluations)

Weight	0.069	0.167	0.159	0.061	0.031	0.045	0.136
Factors Alternatives	Reputation, image and popularity	Safety and security	Health and hygiene	Cuisine	Night life	Variety of activity, recreation	Price
Alanya	8.8	6	6	7.8	8.4	7.8	5.2
Bodrum	9.2	7.2	7.2	8.4	9.4	8.6	8.6
Çeşme	8.2	8.4	8	8.2	8.6	8.2	8.6
Datça	5.8	8.8	8.6	7.8	6.8	7.2	6.8
Didim	6.2	7.6	7.2	7.8	6.6	7	6.4
Fethiye	8.2	8.6	8.2	8.2	8.4	9.4	6.8
Kaş	6	8.6	8	8.4	6.6	7.6	5.4
Kemer	8.8	7.4	8	8.2	9.8	7.8	7.2
Kumluca	5.4	8.4	7.8	8	5.6	6.6	4.6
Kuşadası	8	7.6	8	8.4	8.6	7.8	7.6
Marmaris	8.4	7.6	7.8	8.6	9.4	7.8	7
Manavgat	8.6	7.4	8	8.2	8.6	8.2	7.8
Serik	8.8	8	8.4	8.6	8.4	8.4	8.6

By using TOPSIS method, the ranking of alternative destinations are calculated. Table 8 shows the evaluation results and final ranking of alternative destinations.

**Table 8. TOPSIS Results** 

Alternatives	$d_i^*$	$d_i$	$RC_i$
Alanya	0.041	0.037	0.473
Bodrum	0.044	0.033	0.427
Çeşme	0.047	0.028	0.378
Datça	0.049	0.027	0.357
Didim	0.048	0.020	0.292
Fethiye	0.042	0.031	0.426
Kaş	0.042	0.030	0.421
Kemer	0.047	0.024	0.342
Kumluca	0.044	0.032	0.422
Kuşadası	0.044	0.029	0.392
Marmaris	0.041	0.032	0.437
Manavgat	0.045	0.024	0.351
Serik	0.048	0.027	0.361

Based on  $RC_j$  values, the top three of the alternatives in descending order are Alanya, Marmaris and Bodrum. Proposed model results indicate that Alanya is the best alternative with RC value of 0.473.

Table 9. Weighted And Unweighted Rankings

	Weighted	Weighted	Unweighted	Unweighted
Rank	RC <sub>i</sub>	Ranking RC <sub>i</sub>		Ranking
1	0.473	Alanya	0.421	Alanya
2	0.437	Marmaris	0.388	Marmaris
3	0.427	Bodrum	0.365	Kuşadası
4	0.426	Fethiye	0.362	Bodrum
5	0.422	Kumluca	0.361	Çeşme
6	0.421	Kaş	0.352	Kemer
7	0.392	Kuşadası	0.352	Kaş
8	0.378	Çeşme	0.352	Fethiye
9	0.361	Serik	0.299	Manavgat
10	0.357	Datça	0.291	Kumluca
11	0.351	Manavgat	0.253	Serik
12	0.342	Kemer	0.230	Didim
13	0.292	Didim	0.203	Datça

#### Conclusion

Destination competitiveness ranking is a strategic information for all the players in the tourism sector. Several alternatives must be considered and evaluated in terms of many different conflicting criteria in a destination ranking problem, leading to a large set of quantitative and qualitative criteria. This paper presents a multi-criteria decision making for evaluation of tourism destinations by implementing AHP-TOPSIS method. Due to this, decision making for selection of suitable destination is of special importance. Acquired results from numerical example determine that this model could be used for decision making optimization in destination selection. Managing the links between the tourism destinations and tourism experts successfully in tourism sector necessitates their active collaboration. As a result, tourism marketers, municipalities, etc. Due to strategic importance of destination evaluation and selection process, extensive research is being done to cope with this MCDM problem. The integrated AHP and TOPSIS approach is proposed as an efficient and effective methodology to be used by decision makers on tourism sector in terms of its ability to deal with both qualitative and quantitative performance measures. The proposed methodology can also be applied to any other selection problem involving multiple and conflicting criteria.

The result of evaluation may help strategy makers of tourism sector, local municipalities, management of tour agencies, local and international tourists/traveler, academicians in tourism faculties etc. Future research regarding ranking of tourism destinations in Turkey may attempt to seek all the touristic destinations in Turkey with the help of more experts. Also different multi criteria techniques such as VIKOR or MOORA can be used for comparing the results.

#### References

- Ali, N.H., Sabri, I.A.A., Noor, N.M.M., Ismail, F., (2012). Rating and Ranking Criteria for Selected Islands using Fuzzy Analytic Hierarchy Process (FAHP), International Journal Of Applied Mathematics And Informatics, Issue 1, Volume 6, 2012, 57-65
- Aly, S., and Vrana, I., (2008). Evaluating the knowledge, relevance and experience of expert decision makers utilizing the Fuzzy-AHP. Agric. Econ. Czech, 54, 2008 (11): 529–535
- Behzadian, M., Otaghsara, S.K., Yazdani, M., Ignatius, J., (2012). A state-of the-art survey of TOPSIS applications. Expert Systems with Applications 39 (2012) 13051–13069
- Chen, S. J., & Hwang, C. L. (1992). Fuzzy multiple attribute decision making: Methods and applications. Berlin: Springer- Verlag
- Croes, R., (2010). Small island tourism competitiveness expanding your destination's slice of paradise. Rosen College of Hospitality Management, Lecture notes, 1-32
- Crouch, G.I., (2007). Modelling Destination Competitiveness: A Survey and Analysis of the Impact of Competitiveness Attributes, CRC for Sustainable Tourism Research Centre, Technical Report, Australia. 1-45.
- Eja, E. I., Ukwayi, J.K., Ojong, F.E., (2012). Success Factors Determining Nigeria as a Tourist Destination. Journal of Emerging Trends in Educational Research and Policy Studies (JETERAPS), 3(4): 426-432
- Goh, H.H., Kok, B.C., Yeo, H.T., Lee, S.W., Zin, A.A.M., (2013). Combination of Topsis and AHP in load shedding scheme for large pulp mill electrical system. Electrical power and energy systems, 47, 198-204
- Hwang, C.L., & Yoon, K. (1981). Multiple attribute decision making: Method and application. New York: Spring-verlag.
- Lai, W.H., Vinh, N.Q., (2012) Applying AHP Approach to Investigate the Tourism Promotion Efficiency, 3rd International Conference on Business and Economic Research, 12-13 March 2012, 3rd ICBER Proceeding, 513-530
- Lai, Y.J., Liu, T.Y. and Hwang, C.L. (1994). TOPSIS for MODM. European Journal of Operational Research, 76, 486-500
- Lee, S., Kim W., Kim M. Y. and Oh K. J., (2012). Using AHP to determine intangible priority factors for technology transfer adoption, Expert Systems with Applications: An International Journal , Volume 39 Issue 7.
- Liberatore, M.J., Nydick, R.L., (1997). Group Decision Making In Higher Education Using The Analytic Hierarchy Process, Research In Higher Education, Vol. 38, No. 5
- Noor, N.M.M., Sabri, I.A.A., Hitam, M.S., Ali, N.H., Ismail, F., (2012). Fuzzy Analytic Hierarchy Process (FAHP) Approach for Evaluating Tourism Islands in Terengganu, Malaysia. International Conference on Communications and Information Technology, 62-66
- Önder E., Dağ S., (2013) "Combining Analytical Hierarchy Process And Topsis Approaches For Supplier Selection In A Cable Company", Journal of Business, Economics and Finance (JBEF), vol.2, pp.56-74,
- Pires, A., Chang, N. B., Martinho, G., 2011. An AHP-based fuzzy interval TOPSIS assessment for sustainable expansion of the solid waste management system in Setubal Peninsula, Portugal. Resources, Conservation and Recycling, 56, 7-21
- Saaty, T.L., (1990). How To Make Decision: The Analytic Hierarchy Process, European Journal of Operational Research, North\_Holland, 48, 9-26
- Saaty, T. L., Vargas Luis L., (2001). Models, Methods, Concepts& Applications of The Analytic Hierarchy Process. International Series in Operations Research & Management Science, Kluwer Academic Publishers
- Saaty, T. L., (2008). Decision Making with the Analytic Hierarchy Process. Int. J. Services Sciences, 1 (1), 83
- Saaty, T. L., Vargas L.G., (2011). The Possibility of Group Choice: Pairwise Comparisons and Merging Functions, Soc Choice Welf, 38, 481-496
- Tsaur, R.C., (2011). Decision risk analysis for an interval TOPSIS method. Applied Mathematics and Computation 218 (2011) 4295–4304
- Yimsrisai, N., Khemarangsan, A., (2012). A Pilot Study of factors affecting tourists' decisions on choosing Bangkok as a destination. Graduate School of Silpakorn University, The 2nd national and International Graduate Study Conference, 50-60

Yoo, K.E, Choi, Y.C.,(2006). Analytic Hierarchy Process Approach For Identifying Relative Importance Of Factors To Improve Passenger Security Checks At Airports, Journal of Air Transport Management 12, 135–142

Yoon, K., Hwang, C.L., (1980). Multiple Attribute Decision Making Methods and Applications. A State of the Art Survey, Springer Verlag, Berlin.

Yoon, K. (1980). Systems selection by multiple attributes decision making. PhD Dissertation, Kansas State University, Manhattan, Kansas.

Online reference: http://www.goturkey.com/

Online reference: http://mkt.unwto.org/en/barometer/january-2013-volume-11



### **ILETİŞİM**

Nişantaşı Üniversitesi Akademik Turizm ve Yönetim Araştırmaları Dergisi Abdi İpekçi Cad. No 89 Bayrampaşa 34030 - İSTANBUL

Tel: 0 (212) 210 1010, Faks: 0 (212) 565 2525

E-posta: atyad@nisantasi.edu.tr Web: www.atyad.nisantasi.edu.tr